

Fine Motor, Visual Motor, Visual Perceptual DAILY skills Workbook





A FULL YEARS WORTH OF DAILY WORK!

Directions

This is the resource you NEED to practice DAILY fine motor, visual motor and visual perceptual skills! Each page features 5 different activities (one for each day). Students complete one QUICK activity each day. This is PERFECT as a way to work on visual motor, fine motor and visual perceptual skills to start the day, complete a warmup before writing, in a writing center, practice new skills, work on IEP objectives, and MUCH MORE!

Workbook includes pages 4-44:

- Trace the lines (Different sizes bolded, dotted). This can work on coordination, visual motor skills and pencil control.
- Trace the shapes (Different sizes-bolded, dotted). This can work on coordination, visual motor skills and pencil control.
- Mazes (Easy to hard). This can work on motor planning, coordination and pencil control.
- Search, fine and circle the correct picture (ie: 20 images are shown, and the activity states "circle all the apples"). This works on visual perceptual skills such as scanning, visual discrimination and figure ground.
- Circle the correct letter (ie: Some are turned upside down or on the side). This works on visual perceptual skills such as scanning, visual discrimination and figure ground.

Note: Only pages 5-6 include color (green, red — go, stop) but you can print these in black and white too. The rest of the pages (6-43) are all in black and white clipart. Pages 46-48 include BONUS search and find for specific holidays. I didn't include these in order because not all students celebrate these holidays and I wanted to make sure you can add them in and take them out as needed.

Check out my teacher pay teacher store for more resources:

https://www.teacherspayteachers.com/Store/Empowering
-Ot-By-Dr-R

Sign up for my freebie library of resources: www.empoweringotresources.com

If you love this product, please leave me feedback. If you find an error, or have a suggestion, please email me: EmpoweringOT@gmail.com I am happy to work with buyers to make them happy ©

If you love this product, please leave me feedback. If you find an error, or have a suggestion, please email me: EmpoweringOT@gmail.com I am happy to work with buyers to make them happy \odot

As a reminder, this is only I license for the person who purchased this product and the students on the caseload / classroom. Please support your fellow therapist and direct others to purchase this product from my store. This cannot be posted on websites or other areas where multiple people can access this resource. You can directly email to students, put on secure website (ie: google classroom, schoology, showbie, etc). You cannot post to public website (blog, school website that is not password secure) or Facebook group (ie: files section) or other place where others can access for free. All rights reserved.


DISCLAIMER: By using this, you agree that this activity is not intended to replace the advice of a physician or occupational therapist. Information provided should not be used for diagnostic or training purposes. Please speak with your physician or OT if you have questions. Stop any activity if you are unsure about a child's reaction or ability. You should discontinue anything if you do not know your child's reaction or ability. Empowering OT takes no responsibility for how this is used

no responsibility for how this is used					
TERMS OF USE SUMMARIZED					
You may:	X You may not:				
Use with students and families on your caseload.	Share with colleagues via email or print. Use on commercial sites such as Outschool.				
Post on a secure platform (password protected) for your ONLY your students to access such as google classroom, email,	Post to your unsecured school website, a shared google drive, Facebook files in a group or anywhere where multiple people can				

access

showbie, etc.


My Fine Motor Workbook



Name:_____

Name:			
		VRITING LINES	ı
	Start on green, st	op on red. Stay in the tr	acks.
Monday		I stayed on the line	☐ I checked my work
Tuesday		☐ I stayed on the line	☐ I checked my work
Wednesday		I stayed on the line	☐ I checked my work
Thursday		I stayed on the line	☐ I checked my work
Friday		I stayed on the line	☐ I checked my work
	Elizabeth Rizki Kos	sek, OTD, OTR/L © 2020 Empowering OT	

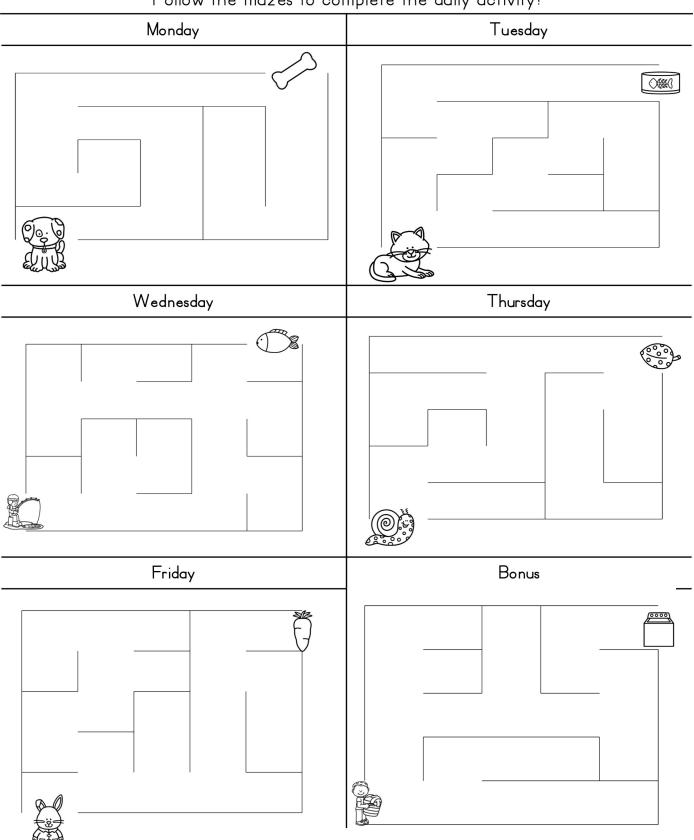
Name:		
	PRE-WRITING LINES	
Start on gr	een, stop on red. Stay in the tro	10ks.
Monday	☐ I stayed on the line	☐ I checked my work
Tuesday	I stayed on the line	☐ I checked my work
Wednesday	☐ I stayed on the line	☐ I checked my work
Thursday	☐ I stayed on the line	☐ I checked my work
Friday	☐ I stayed on the line	I checked my work
Flizab	eth Rizki Kosek OTD OTR/L® 2020 Empowering OT	



Ν	I							
1	Name	:	 	 	 	 	 _	


MAZES

Follow the mazes to complete the daily activity!




Name:				
	т п		AL MOTOR	1 1: 11
	Irace the s	hape and stay in t	the roads to complete	•
Monday			I stayed on the line	I checked my work
	<u>)</u>			
Tuesday			I stayed on the line	☐ I checked my work
Wednesd	ay		I stayed on the line	I checked my work
Thursdo	зу]	I stayed on the line	☐ I checked my work
Friday			I stayed on the line	☐ I checked my work
	Š)	Flinch ath Pinki Kanak (

Name:	
	VISUAL MOTOR
Stay on t	he line to complete the daily activity!
Monday	☐ I stayed on the line ☐ I checked my work
(-)	
Tuesday	☐ I stayed on the line ☐ I checked my work
(
Wednesday	☐ I stayed on the line ☐ I checked my work
(2)	
Thursday	☐ I stayed on the line ☐ I checked my work
(t)	
Friday	I stayed on the line I checked my work
	7)/n)/n)/n



Name:			
		UAL MOTOR	a. a1 1
	Trace the shapes to	o complete the daily act	
Monday	4=>.	I stayed on the line	☐ I checked my work
Tuesday		I stayed on the line	☐ I checked my work
Wednesday		☐ I stayed on the line	☐ I checked my work
Thursday		I stayed on the line	☐ I checked my work
Friday		I stayed on the line	☐ I checked my work
		oli OTD OTP/L@ 2020 Emanutaias OT	



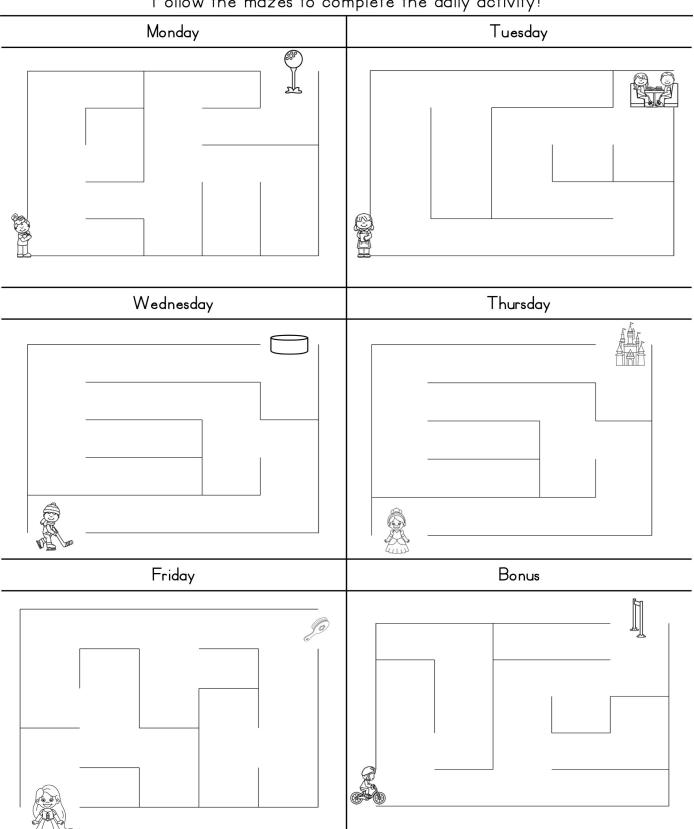
Name:		
	ISUAL MOTOR	::41
Monday	to complete the daily acti	□ I checked my work
Tuesday	☐ I stayed on the line	☐ I checked my work
Wednesday	I stayed on the line	☐ I checked my work
(O/OF	7070	7
Thursday	☐ I stayed on the line	I checked my work
(1) (O)		
Friday	I stayed on the line	☐ I checked my work
P (O)		


Name:	
	SUAL MOTOR
	to complete the daily activity!
Monday	☐ I stayed on the line ☐ I checked my work
15-115-11	
\\\\\\\\\\\\\\\\\\\\\\\\\\\\\\\\\\\\\\	(-) (-) (-) (-) (-)
Tuesday	☐ I stayed on the line ☐ I checked my work
^^	^^
	Ţ !¬`´Ţ !¬`´T !¬`\
Wednesday	☐ I stayed on the line ☐ I checked my work
!	1 1111 1111 11
Thursday	☐ I stayed on the line ☐ I checked my work
/-! /-!	/-! /-!
/ l / l /	
\ 7\ 7\	7\ 7\ 7
Friday	I stayed on the line I checked my work
	/\
/ e e \ / e e \ /	ee; ee; ee;
し、ころし、ころ	
、	ここ ハーニニン ハニニン
Elizabeth Rizki Ko	osek, OTD, OTR/L © 2020 Empowering OT

١	Vame:						
	101110:-	 	 	 			_

MAZES

Follow the mazes to complete the daily activity!






Name:						
	Sta		SUAL MOTO to complete		ivity!	
Monday			☐ I staye	d on the line	☐ I checked	my work
	\sim					9
Tuesday			☐ I stay	ed on the line	☐ I checke	d my work
			5			
Wednesday			☐ I stayed	I on the line	☐ I checked	my work
						$\sqrt{}$
Thursday			☐ I stayed	on the line	☐ I checked	my work
Friday			☐ I stayed o	on the line	☐ I checked m	y work
	(O)	(O)	<u>(0)</u>	<u>(0)</u>	<u>(0)</u>	\int


Elizabeth Rizki Kosek, OTD, OTR/L © 2020 Empowering OT

Name:						
PRE-WRITING LINES						
Trace the lines to complete the daily activity!						
Monday	☐ I stayed on the line	☐ I checked my work				
Tuesday	☐ I stayed on the line	☐ I checked my work				
	 	· 				
Wednesday	☐ I stayed on the line	☐ I checked my work				
Thursday	☐ I stayed on the line	☐ I checked my work				
Friday	I stayed on the line	I checked my work				
Elizabahh Bi	inti Karah OTD OTB/L@ 2020 Emanuaring OT					



Name:	_	
	ncil Control complete the daily act	ivital
	·	
Monday	I stayed on the line	I checked my work
Tuesday	I stayed on the line	☐ I checked my work
Wednesday	I stayed on the line	☐ I checked my work
Thursday	I stayed on the line	☐ I checked my work
Friday [I stayed on the line	☐ I checked my work

Name:
Monday Circle all the letter D
Tuesday Circle all the letter G
G G G G G
Wednesday Circle all the letter H
THHHHHHHH
Thursday Circle all the letter K
${}^{A}_{X} {}^{K}_{X} {}^{X}_{X} {}^{K}_{X} {}^{X}_{X} {}^{K}_{X}$
Friday Circle all the letter L
Elizabeth Rizki Kosek, OTD, OTR/L © 2020 Empowering OT



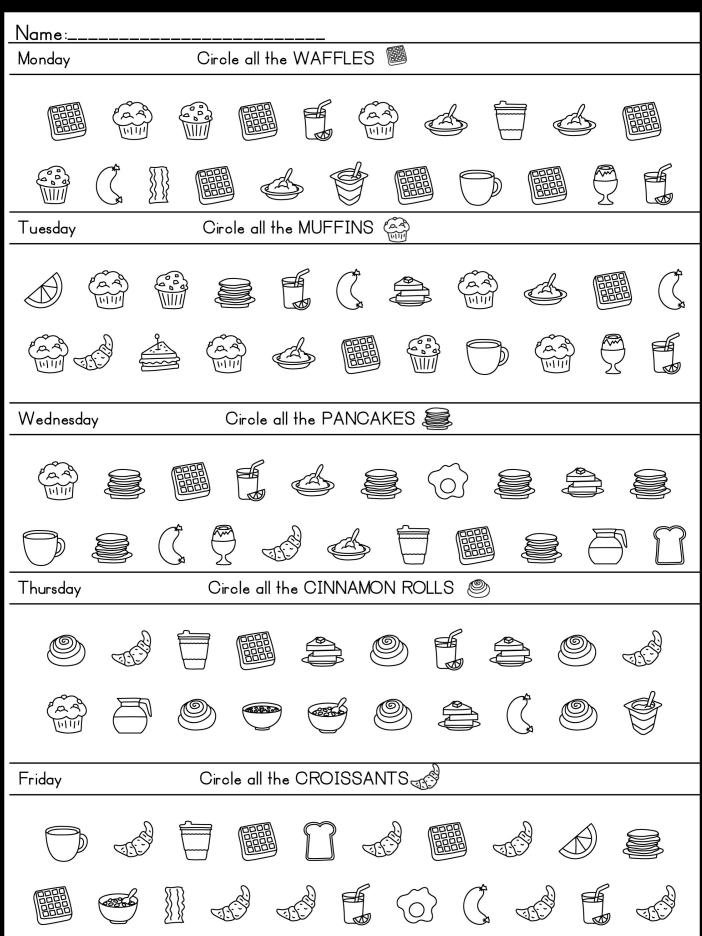
Name:		
	SUAL MOTOR	
I race the lines	to complete the daily acti	ivity!
Monday	☐ I stayed on the line	☐ I checked my work
Tuesday	I stayed on the line	☐ I checked my work
/\/\/\/	^\^\^\	
Wednesday	☐ I stayed on the line	☐ I checked my work
Thursday	I stayed on the line	☐ I checked my work
^ ^ ^ ^ ^ ^ ^ /	\	,
Friday	☐ I stayed on the line	☐ I checked my work

Name:		
	JAL MOTOR	- 1 1
I race the shapes to	o complete the daily act	ivity!
Monday	I stayed on the line	☐ I checked my work
	/*·	
		-
	<i>i</i> i i ;	
Tuesday	☐ I stayed on the line	☐ I checked my work
	,\	
(e e) /	001	
	, ,,~~	
Wednesday	I stayed on the line	☐ I checked my work
	-! /	
111166		1 6 6 7
!! !!!!!		
	~_ /	
Thursday	I stayed on the line	☐ I checked my work
√1		· /-!
	134	i i\
`'		
Friday [I stayed on the line	I checked my work
	·\	
	1/5	
		Y /\(\)
Elizabeth Rizki Kosek	, OTD, OTR/L © 2020 Empowering OT	


Ν	lame:							
1	vame:	 	 	 	 	 	 	_

MAZES

Follow the mazes to complete the daily activity!					
Monday	Tuesday				
Wednesday	Thursday				
Friday	Bonus				



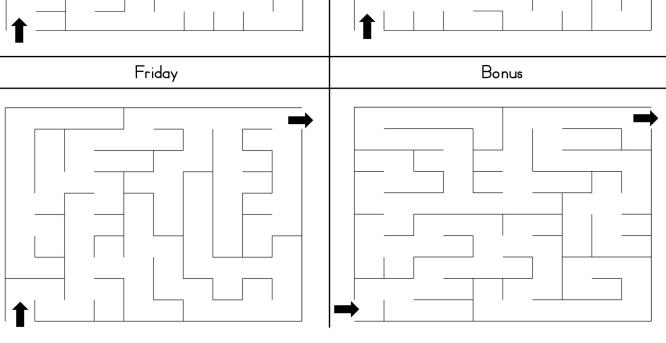
Name:								
	VISUAL MC							
Trace the lines to complete the daily activity!								
Monday	☐ I sta	yed on the line	☐ I checked	my work				
Tuesday	☐ I st	ayed on the line	☐ I checked	d my work				
Wednesday	☐ I stay	ed on the line	☐ I checked	my work				
			\	``				
Thursday	☐ I stay	ed on the line	☐ I checked r	my work				
		Y	\\\\\\\\\\\\\\\\\\\\\\\\\\\\\\\\\\\\\\	\ \ \ \ \ \ \ \ \ \ \ \ \ \ \ \ \ \ \				
Friday	☐ I staye	d on the line [I checked m	y work				
				// /				



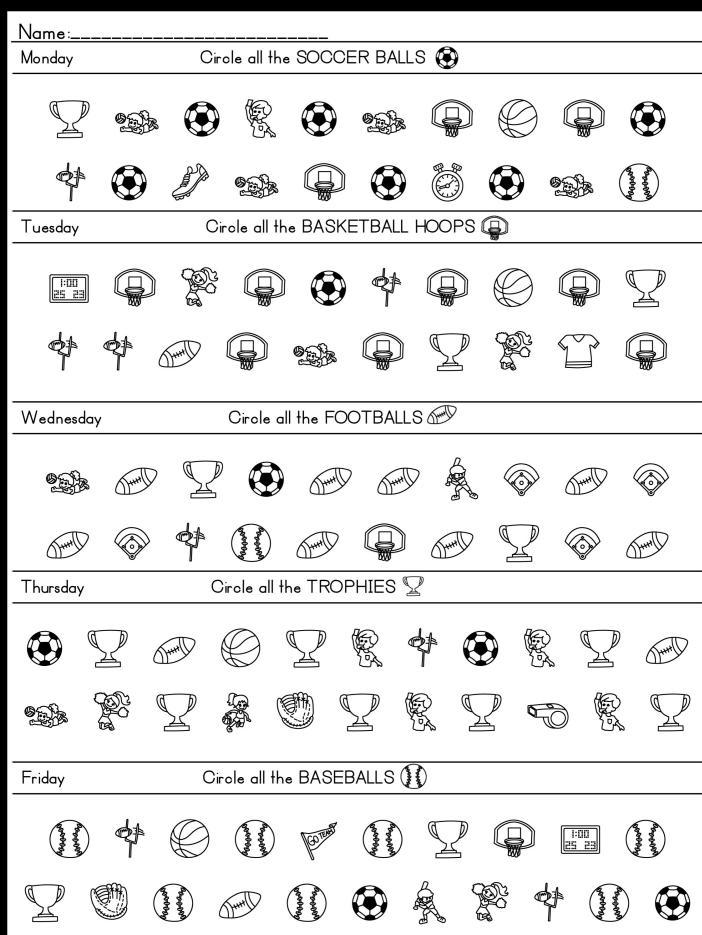
Name:									
Monday		Circle d	all the letter	В					
В	д В	> E	3 B	ا ک	B [E 3	} 8	Q) В
Tuesday		Circle	all the letter	Р					
P	D 4	Ρ,	8	Ρ	P	P	>	D P	Ь
Wednesdo	ау	Cir	ole all the le	tter C					
0	$\mathcal{C}^{\mathcal{C}}$	O C	С) (\supset	С О		
Thursday		Cirole	all the lette	r E					
今 E	E //	∃ ∃	E m	- -	l E	∃ =	П	Ε 	3
Friday		Circle (all the letter	М					
M	N 	1	Deth Rizki Kosek, OT	V	020 Empoweri	Sing OT	M	≥ M	

Name:	_								
	VISUAL MOTOR								
Trace the lines to complete the daily activity!									
Monday	I stayed on the line I checked my work								
Tuesday	☐ I stayed on the line ☐ I checked my work								
/~Y~Y~Y~Y~Y	~~~~~~~~~~~~~~~~~~~~~~~~~~~~~~~~~~~~~~								
Wednesday	☐ I stayed on the line ☐ I checked my work								
Thursday	☐ I stayed on the line ☐ I checked my work								
XXXXXXXXXXXXXXXXXXXXXXXXXXXXXXXXXXXXXX	XXXXXXXXXXXXX								
Friday	I stayed on the line								

Name:						
Pencil	Control					
Follow the mazes to complete the daily activity!						
Monday	Tuesday					
Wednesday	Thursday					
Friday	Bonus					




Name:			
		Pencil Control	I 1::::1:::1
	Trace the shapes	to complete the dai	
Monday		I stayed on the	line I checked my work
1			
	<u> </u>	<u> </u>	*
Tuesday		☐ I stayed on the	line
1	is is	<u>. 15.</u>	
	i 📏 i	· i	
L	ii.	\ i	
Wednesday		☐ I stayed on the li	ne 🔲 I checked my work
-1111		-5141 -	erry erry
1	1 33	1 1	1 1
\ \ \ \ \ \ \ \ \ \ \ \ \ \ \ \ \ \ \	> > >	V ' \	ソトン
, 17 Th	'\ _	(J_A) ().	1 LA . LA
Thursday		☐ I stayed on the li	ne 🔲 I checked my work
	F7		·>
	; ,' ;		┍╼ [╱] ╶┆ _╺ ┎╾╾
ļ j	į į	اً, إ	į j
	/	/	
——————————————————————————————————————		☐ I stayed on the line	e I checked my work
~-7		erry ly	
	!/	1 !	
		λ_1	
i, 🖍	!	i.	
	Elizabeth Rizki Ko	osek, OTD, OTR/L © 2020 Empoweri	



Name:			_			
Monday	Cirol	e all the lette	er Z			
Z	Ζ	Z 7	Z	Z	Ζ	Z
Tuesday	Ciro	le all the lett	er S			
S	Ss	က က	S	S	\mathcal{O}	S S
Wednesday	C	Dirole all the	letter W			
W	< √	√ ≤	W {	W	\\\\\\\\\\\\\\\\\\\\\\\\\\\\\\\\\\\\\\	^ W ≤
Thursday	Circ	ole all the let	ter F			
Friday	F J	e all the lette	F	ط F	- - - - -	F
1 riday	Oiro	e dii ine ieiie	er i			
>- Y Y -	< Y	> > >	/	< Y <	\	/ ~

Elizabeth Rizki Kosek, OTD, OTR/L © 2020 Empowering OT

Name:	
VISUAL MOTOR	
Trace the lines to complete the daily activity!	
Monday	☐ I stayed on the line ☐ I checked my work
Tuesday	I stayed on the line I checked my work
Wednesday	☐ I stayed on the line ☐ I checked my work
Thursday	☐ I stayed on the line ☐ I checked my work
Friday	☐ I stayed on the line ☐ I checked my work




Name:		
	SUAL MOTOR	
I race the lines t	o complete the daily activ	vity!
Monday	☐ I stayed on the line	☐ I checked my work
3		
Tuesday	☐ I stayed on the line	☐ I checked my work
2		
Wednesday	I stayed on the line	☐ I checked my work
	2000	(Q)
Thursday	☐ I stayed on the line	☐ I checked my work
Friday	I stayed on the line	☐ I checked my work
Elizabeth Rizki Ka	osek, OTD, OTR/L © 2020 Empowering OT	

1	lame						

MAZES

Follow the mazes to complete the daily activity!					
Monday	Tuesday				
W ednesday	Thursday				
Friday	Bonus				

Name:		
	encil Control o complete the daily act	ivity!
Monday	I stayed on the line	☐ I checked my work
Tuesday	I stayed on the line	☐ I checked my work
Wednesday	I stayed on the line	☐ I checked my work
Thursday	☐ I stayed on the line	☐ I checked my work
Friday	☐ I stayed on the line	☐ I checked my work
Elizabeth Rizki Kos	sk, OTD, OTR/L © 2020 Empowering OT	

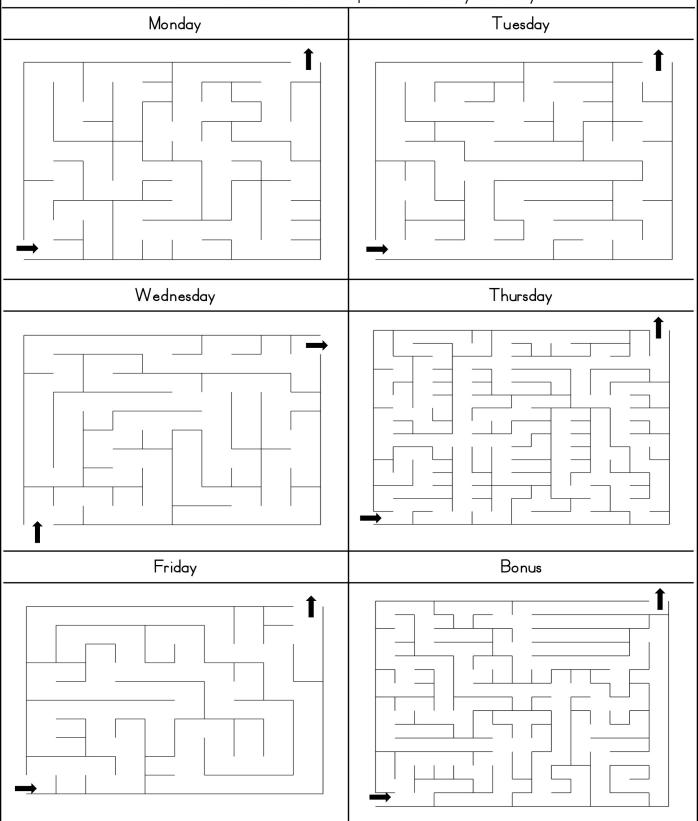



Name:
Monday Circle all the letter A
A A A A A A A
Tuesday Circle all the letter T
$\begin{array}{cccccccccccccccccccccccccccccccccccc$
Wednesday Circle all the letter R
RRRRRRRRR
Thursday Circle all the letter J
$J_{h}^{J}J_{h}^{J}J_{h}^{J}J_{h}^{J}$
Friday Circle all the letter Q
Q D Q D O O O O O O O O O O O O O O O O

N	ame:	


Pencil Control


Follow the mazes to complete the daily activity!






HOLIDAY SPECIFIC BONUS PAGES







Thank you

The Itty Bitty Teacher



Whimsy Clips



Zip-A-Dee-Doo-Dah Designs



Lovely Jubilees Teach



Hidesy's Clipart

